3D User Interface Travel Techniques

Lecture #10: Navigation II – Travel Spring 2012 Joseph J. LaViola Jr.

Spring 2012

CAP6121 - 3D User Interfaces for Games and Virtual Reality

©Joseph J. LaViola Jr

Universal 3D Interaction Tasks

- Navigation
 - Travel motor component
 - Wayfinding cognitive component
- Selection
- Manipulation
- System control
- Symbolic input

Spring 2012

CAP6938 - 3D User Interfaces for Games and Virtual Reality

Travel

- The motor component of navigation
- Movement between 2 locations, setting the position (and orientation) of the user's viewpoint
- The most basic and common VE interaction technique, used in almost any large-scale VE

Spring 2012

CAP6938 - 3D User Interfaces for Games and Virtual Reality

©Joseph J. LaViola Jr

Travel Tasks

- Exploration
 - travel which has no specific target
 - build knowledge of environment
- Search
 - naïve: travel to find a target whose position is not known
 - primed: travel to a target whose position is known
 - build layout knowledge; move to task location
- Maneuvering
 - travel to position viewpoint for task
 - short, precise movements

Spring 2012

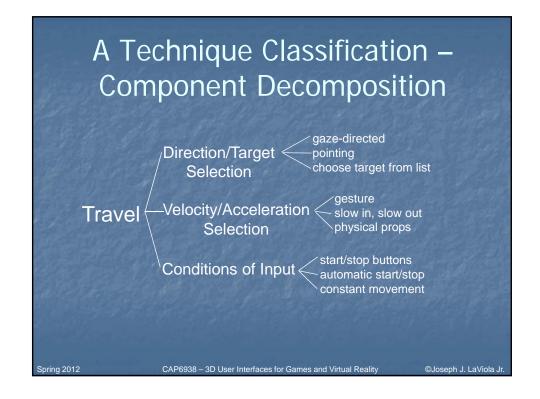
CAP6938 - 3D User Interfaces for Games and Virtual Reality

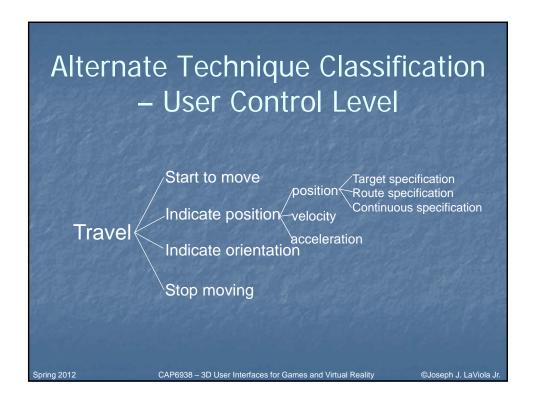
Travel Characteristics

- Travel distance
- Amount of curvature/number of turns in path
- Target visibility
- DOF required
- Accuracy required
- Other tasks during travel
- Active vs. passive
- Physical vs. virtual

Spring 201:

CAP6938 - 3D User Interfaces for Games and Virtual Reality



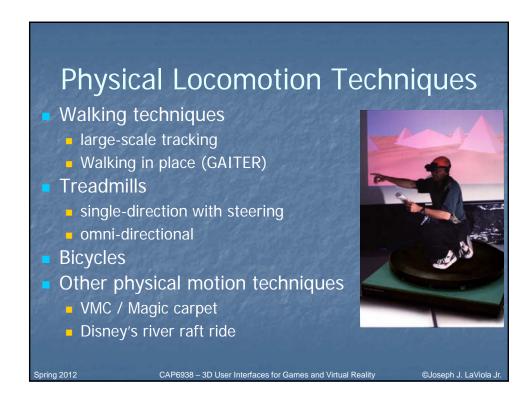


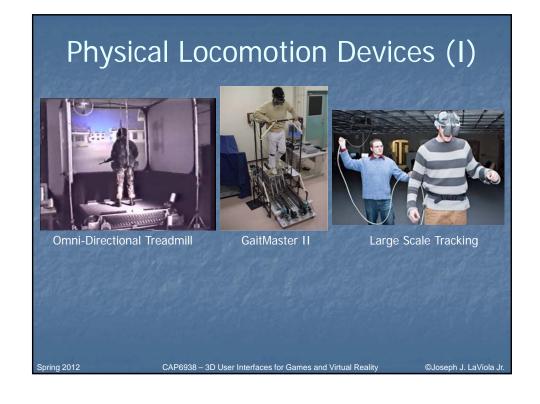
Travel Techniques

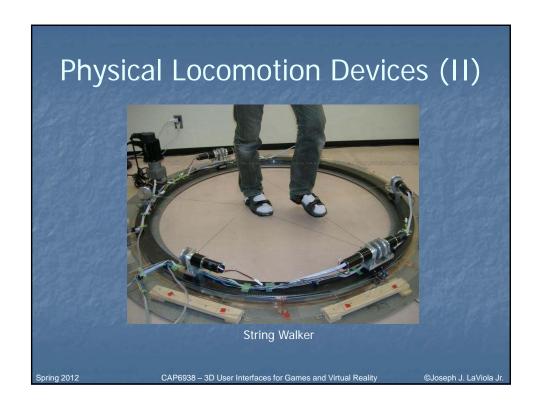
- Physical locomotion ("natural" metaphors)
- Steering techniques
- Route planning
- Target-based techniques
- Manual manipulation
- Viewpoint orientation techniques

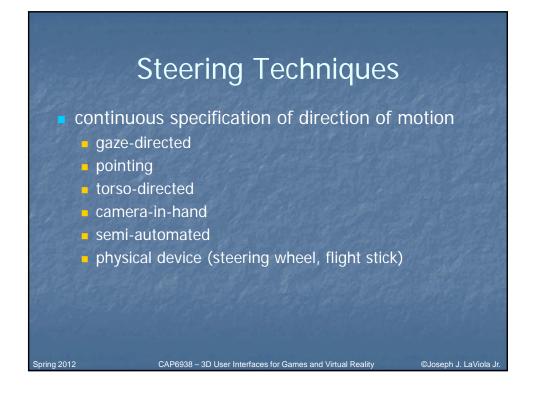
Spring 2012

CAP6938 - 3D User Interfaces for Games and Virtual Reality









Steering - Gaze-Directed

- Move viewpoint in direction of "gaze"
- Gaze direction determined from head tracker
- Cognitively simple
- Doesn't allow user to look to the side while traveling

Spring 2012

CAP6938 - 3D User Interfaces for Games and Virtual Reality

©Joseph J. LaViola Ji

Steering – Gaze-Directed Implementation

- Each frame while moving:
 - Get head tracker information
 - Transform vector [0,0,-1] in head CS to V=[x,y,z] in world CS
 - Normalize v: $\hat{v} = \bar{v}$
 - Translate viewpoint by $(\hat{v}_x, \hat{v}_y, \hat{v}_z) \times current_velocity$

Spring 2012

CAP6938 - 3D User Interfaces for Games and Virtual Reality

Pointing Technique

- Also a steering technique
- Use hand tracker instead of head tracker
- Slightly more complex, cognitively
- Allows travel and gaze in different directions – good for relative motion

Spring 2012

CAP6938 - 3D User Interfaces for Games and Virtual Reality

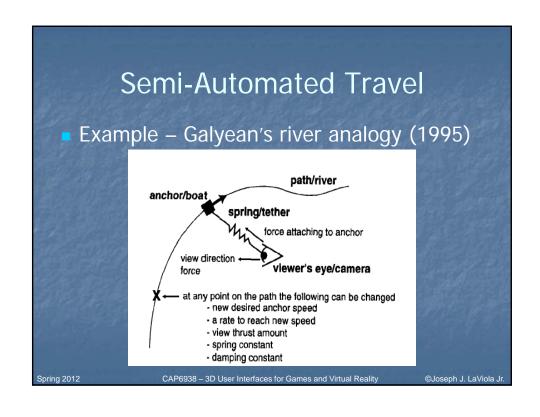
©Joseph J. LaViola Ji

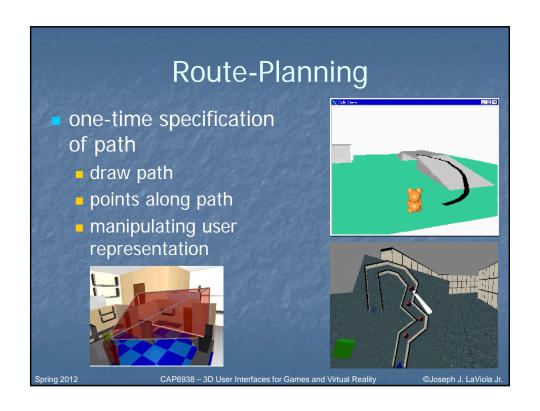
Pointing Implementation

- Each frame while moving:
 - Get hand tracker information
 - Transform vector [0,0,-1] in hand CS to *v*=[x,y,z] in world CS
 - Normalize v: $\hat{v} = \frac{v}{\|v\|}$
 - \blacksquare Translate viewpoint by $(\hat{v}_x, \hat{v}_y, \hat{v}_z) \times current _velocity$

Spring 2012

CAP6938 - 3D User Interfaces for Games and Virtual Reality





Target-Based Techniques

- discrete specification of goal
 - point at object
 - choose from list
 - enter coordinates
- Map/WIM-based target specification

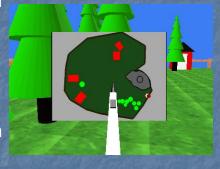
Spring 2012

CAP6938 - 3D User Interfaces for Games and Virtual Reality

©Joseph J. LaViola Jı

Map-Based Travel Technique

- User represented by icon on 2D map
- Drag icon with stylus to new location on map
- When released, viewpoint animated smoothly to new location



Spring 2012

CAP6938 – 3D User Interfaces for Games and Virtual Reality

Map-based Travel Implementation

- Must know
 - map scale relative to world: s
 - location of world origin in map CS: $o=(x_o, y_o, z_o)$
- On button press:
 - if stylus intersects user icon, then each frame:
 - get stylus position in map CS: (x, y, z)
 - move icon to (x, 0, z) in map CS

Spring 2012

CAP6938 - 3D User Interfaces for Games and Virtual Reality

©Joseph J. LaViola Ji

Map-Based Travel Implementation (cont.)

- On button release:
 - Get stylus position in map CS: (x, y, z)
 - Move icon to (x, 0, z) in map CS
 - Desired viewpoint: $p_{\nu} = (x_{\nu \nu}, y_{\nu \nu}, z_{\nu})$ where
 - $X_V = (X X_O)/S$
 - $Z_{\nu} = (Z Z_{0})/S$
 - $y_v = desired height at (x_v, y_v)$
 - Move vector: $m = (x_v x_{curr}, y_v y_{curr}, z_v z_{curr}) * (velocity/distance)$
 - Each frame for (distance/velocity) frames: translate viewpoint by m

Spring 2012

CAP6938 - 3D User Interfaces for Games and Virtual Reality

Manual Manipulation – Grabbing the Air Technique

- Use hand gestures to move yourself through the world
- Metaphor of pulling a rope
- Often a 2-handed technique
- May be implemented using Pinch Gloves™

Spring 2012

CAP6938 - 3D User Interfaces for Games and Virtual Reality

©Joseph J. LaViola J

Grabbing The Air Implementation (one-handed)

- On pinch:
 - Obtain initial hand position in world CS: (x_h, y_h, z_h)
- Each frame until release:
 - Obtain current hand position in world CS: (x'_h, y'_h, z'_h)
 - Hand motion vector: $m = ((x'_{h'}, y'_{h'}, z'_h) (x_{h'}, y_{h'}, z_h))$
 - Translate world by *m* (or viewpoint by *-m*)
 - $(x_{h'}, y_{h'}, z_h) = (x'_{h'}, y'_{h'}, z'_h)$
- Cannot simply attach objects to hand do not want to match hand rotations

Spring 2012

CAP6938 – 3D User Interfaces for Games and Virtual Reality

Viewpoint Orientation Techniques

- Head tracking
- Orbital viewing
- Non-isomorphic rotation
- Virtual sphere

Spring 2012

CAP6938 - 3D User Interfaces for Games and Virtual Reality

©Joseph J. LaViola J

Next Class

- Symbolic Input
- Readings
 - 3DUI Book Chapter 6

Spring 2012

CAP6938 – 3D User Interfaces for Games and Virtual Reality