

Introduction To Displays

- Display: device which presents perceptual information
- Often 'display' used to mean 'visual display'
- Goal: display devices which accurately represent perceptions in simulated world

Spring 2012

CAP6121 - 3D User Interfaces for Games and Virtual Reality

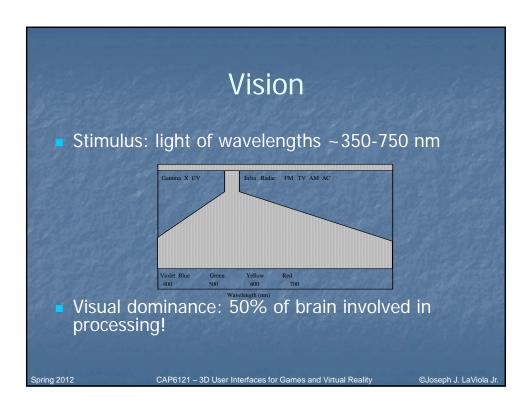
@ Joseph J. LaViola J

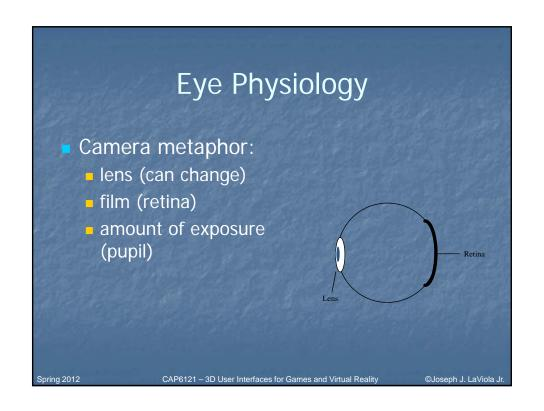
Lecture Outline

- Visual System
- Depth Cues
- Visual Display Characteristics
- Visual Display Examples
 - monitors
 - surround screen displays
 - workbenches
 - head mounted displays
 - arm-mounted displays
 - virtual retinal displays
 - autostereoscopic displays


Spring 2012

CAP6121 - 3D User Interfaces for Games and Virtual Reality





Retina Photoreceptors: rods & cones Distinction of function rods: periphery, motion, B&W, sensitivity cones: fovea, static, color, acuity Spring 2012 CAP6121 – 3D User Interfaces for Games and Virtual Reality QJoseph J. LaViola Jr.



Depth Cues – How Do We See 3D?

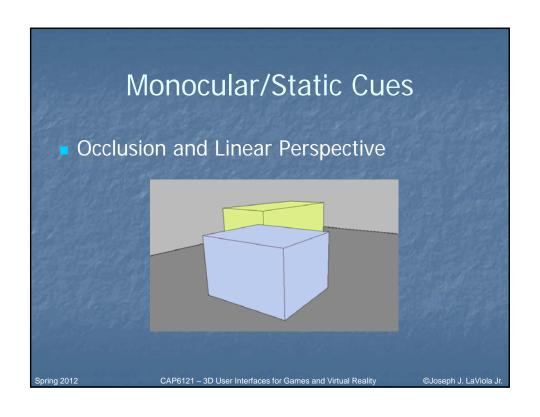
- Monocular/static cues
- Occulomotor cues
- Motion Parallax
- Binocular Disparity and Stereopsis


Spring 2012

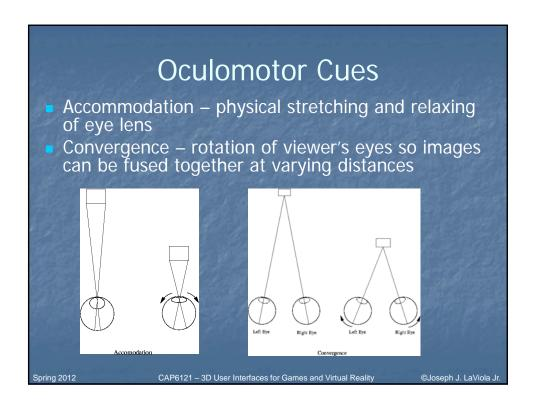
CAP6121 – 3D User Interfaces for Games and Virtual Reali


©Joseph J. LaViola J.

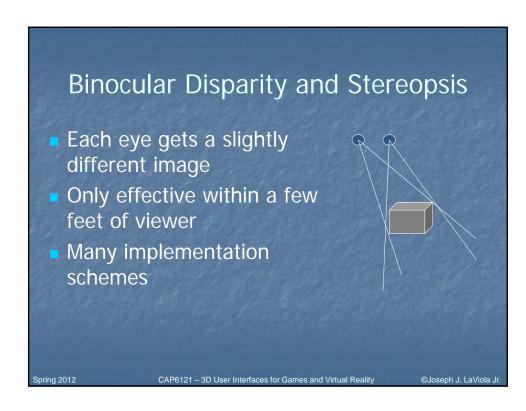
Monocular/Static Cues Relative Size Height relative to horizon Spring 2012 CAP6121 – 3D User Interfaces for Games and Virtual Reality Quoseph J. LaViola Jr.

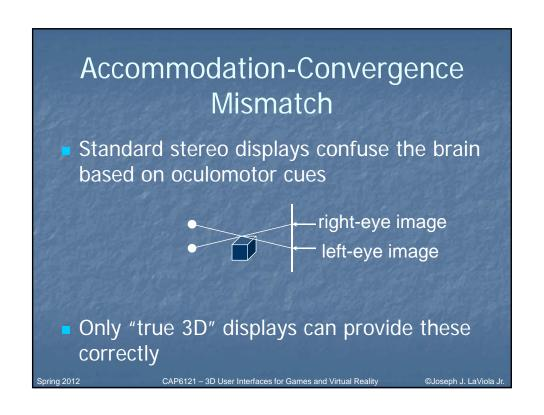












Visual Display Characteristics

- Field of View (FOV) and Field of Regard (FOR)
 - FOR amount of physical space surrounding viewer in which visual images appear
 - FOV maximum visual angle seen instantaneously
- Spatial Resolution
 - number of pixels and screen size
- Screen Geometry
 - rectangular, hemispherical, etc...
- Light Transfer Mechanism
 - front projection, rear projection, laser light, etc...
- Refresh Rate
 - not the same as frame rate
- Ergonomics

Spring 2012

CAP6121 - 3D User Interfaces for Games and Virtual Reality



Stereo Monitor – Advantages

- Least expensive in terms of additional hardware over other output devices
- Allows usage of virtually any input device
- Good resolution
- User can take advantage of keyboard and mouse

Spring 2012

CAP6121 - 3D User Interfaces for Games and Virtual Reality

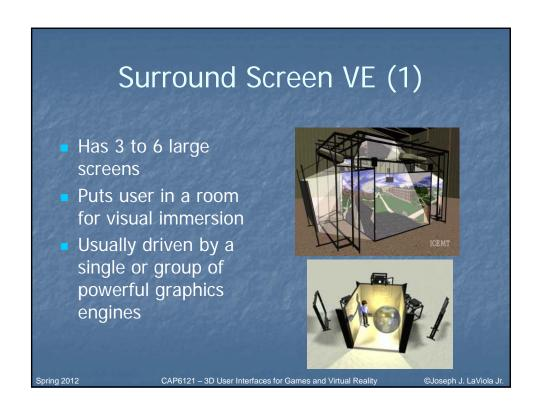
©Joseph J. LaViola Ji

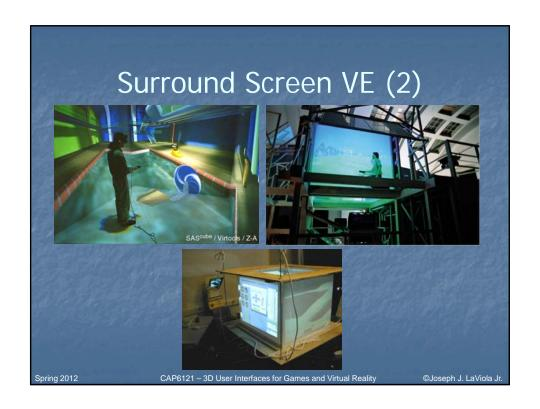
Stereo Monitor – Disadvantages


- Not very immersive
- User really cannot move around
- Does not take advantage of peripheral vision
- Stereo can be problematic
- Occlusion from physical objects can be problematic

Spring 2012

CAP6121 - 3D User Interfaces for Games and Virtual Reality







SSVE – Advantages

- Provides high resolution and large FOV
- User only needs a pair of light weight shutter glasses for stereo viewing
- User has freedom to move about the device
- Environment is not evasive
- Real and virtual objects can be mixed in the environment
- A group of people can inhabit the space simultaneously

Spring 2012

CAP6121 - 3D User Interfaces for Games and Virtual Reality

SSVE – Disadvantages

- Very expensive (6-7 figures)
- Requires a large amount of physical space
- Projector calibration must be maintained
- No more that two users can be head tracked
- Stereo viewing can be problematic
- Physical objects can get in the way of graphical objects

Spring 2012

CAP6121 - 3D User Interfaces for Games and Virtual Reality

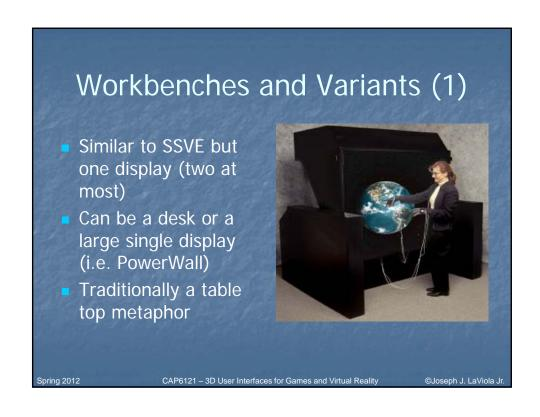
©Joseph J. LaViola Jr

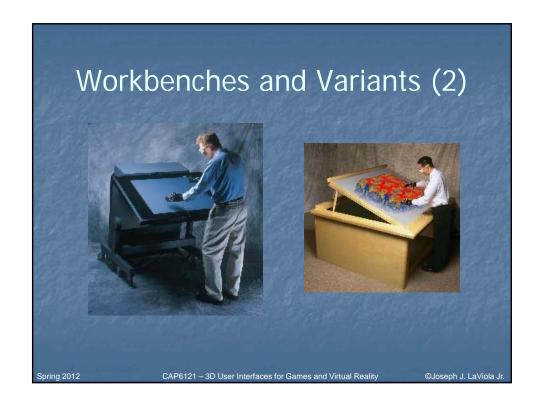
SSVE – Interface Design


- Do not need to represent physical objects (i.e. hands) as graphical objects
- Can take advantage of the user's peripheral vision
- Do not want the user to get too close to the screens
- Developer can take advantage of the space for using physical props (i.e. car, motion platform)

Spring 2012

CAP6121 - 3D User Interfaces for Games and Virtual Reality







Workbenches – Advantages

- High resolution
- For certain applications, makes for an intuitive display
- Can be shared by several users

Spring 2012

CAP6121 - 3D User Interfaces for Games and Virtual Reality

Workbenches – Disadvantages

- Limited movement
- At most two users can be head tracked
- No surrounding screens
- Physical objects can get in the way of graphical objects
- Stereo can be problematic

Spring 2012

CAP6121 - 3D User Interfaces for Games and Virtual Reality

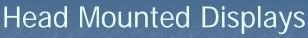
©Joseph J. LaViola Ji

Workbenches – Interface Design

- Ergonomics are important especially when designing interfaces for table displays
- User can take advantage of direct penbased input if display surface permits
- No need to make graphical representations of physical objects

Spring 2012

CAP6121 - 3D User Interfaces for Games and Virtual Reality



- Device has either two CRT or LCD screens plus special optics in front of the users eyes
- User cannot naturally see the real world
- Provides a stereoscopic view that moves relative to the user





Spring 2012

CAP6121 - 3D User Interfaces for Games and Virtual Reality

©Joseph J. LaViola J

HMDs – Advantages

- Provides an immersive experience by blocking out the real world
- Fairly easy to set up
- Does not restrict user from moving around in the real world
- Average quality HMD is relatively inexpensive
- Can achieve good stereo quality

Spring 2012

CAP6121 - 3D User Interfaces for Games and Virtual Reality

HMDs – Disadvantages

- Average quality HMDs have poor resolution and field of view (FOV)
- Does not take advantage of peripheral vision
- Isolation and fear of real world events
- Good quality devices cost in the 100,000 dollar range
- Heavy and do not fit well

Spring 2012

CAP6121 - 3D User Interfaces for Games and Virtual Reality

©Joseph J. LaViola Jr

HMDs – Interface Design

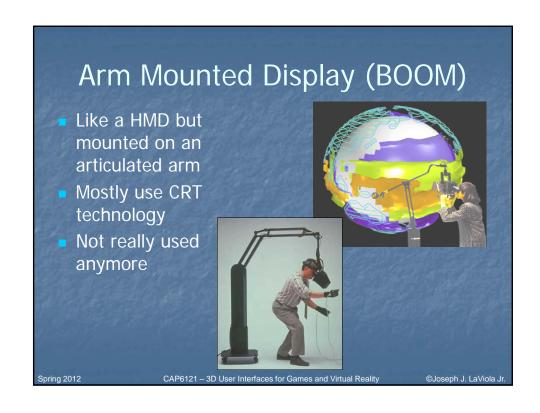
- Physical objects require a graphical representation
- Limits the types of input devices that can be used





Spring 2012

CAP6121 – 3D User Interfaces for Games and Virtual Reality



BOOM – Advantages

- Provides better resolution than HMDs and generally a higher FOV
- Light weight relative to the user
- Excellent tracking with minimal lag
- Easy to set up and switch users
- Good stereo quality

Spring 2012

CAP6121 - 3D User Interfaces for Games and Virtual Reality

BOOM - Disadvantages

- Limited user movement
- Like looking through binoculars
- Does not take advantage of peripheral vision
- Requires the user to hold onto the BOOM for control

Spring 2012

CAP6121 - 3D User Interfaces for Games and Virtual Reality

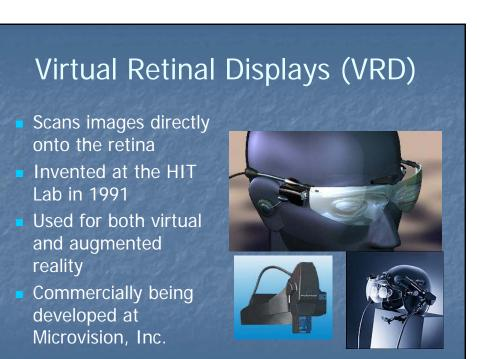
©Joseph J. LaViola Jr

BOOM - Interface Design

- Must have at least one hand on the device which limits two-handed interaction
- Physical objects require graphical representation

Spring 2012

CAP6121 - 3D User Interfaces for Games and Virtual Reality



CAP6121 - 3D User Interfaces for Games and Virtual Reality

VRDs — Advantages Lightweight relative to the user Ability for high resolution and FOV Potential for complete visual immersion Can achieve good stereo quality Spring 2012 CAP6121 – 3D User Interfaces for Games and Virtual Reality © Joseph J. LaViola Jr.

VRDs – Disadvantages

- Currently has low resolution and FOV is small
- Displays are currently monochrome

Spring 2012

CAP6121 – 3D User Interfaces for Games and Virtual Reali

©Joseph J. LaViola J

VRDs – Interface Design

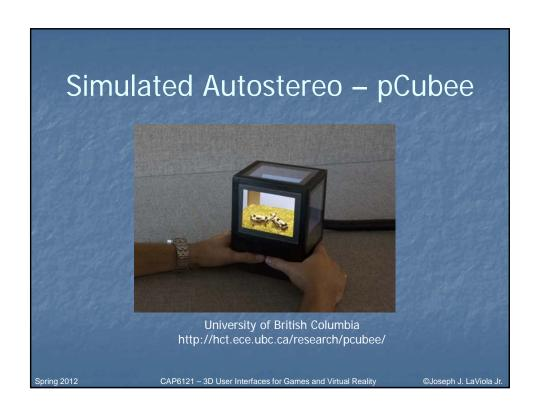
- Avenue of research
- Questions arise about eye movement




Spring 2012

CAP6121 - 3D User Interfaces for Games and Virtual Reali







Which Visual Display to Use?

- Consider lists of pros and cons
- Consider depth cues supported
- Consider level of visual immersion
- But this is a very hard question to answer empirically

Spring 2012

CAP6121 - 3D User Interfaces for Games and Virtual Reality

Next Class Audio and Haptic displays Readings 3DUI Book – Chapter 3, pages 29-59 Spring 2012 CAP6121 – 3D User Interfaces for Games and Virtual Reality ©Joseph J. LaViola Jr.